ROLE OF X RAY& BARIUM STUDIES IN REFRACTORY VOMITING

by: Islam Nasr

Assistant lecturer of hepatology, gastroenterology and infectious diseases



abdominal x-ray

commonly used, but of limited value only helpful if the bowel is dilated and gas-filled only helpful if the bowel is dilat





cont

In case of refractory of vomiting: In case of refractory of vomiting:

Supine and upright abdominal x ray should be performed if there is any concern about a intestinal obstruction, although false-negative results occur in as many as 22% of patients with a partial obstruction.

So,, •

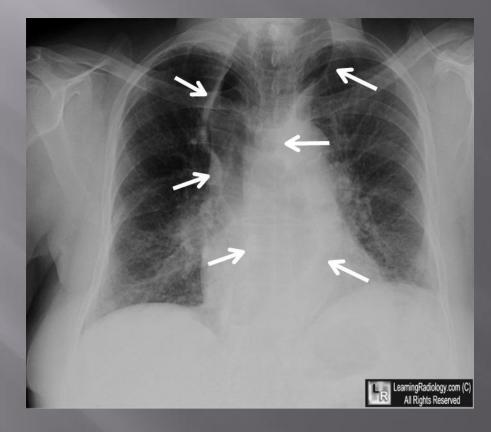
If results are negative but an obstruction is still suspected, further testing should be performed

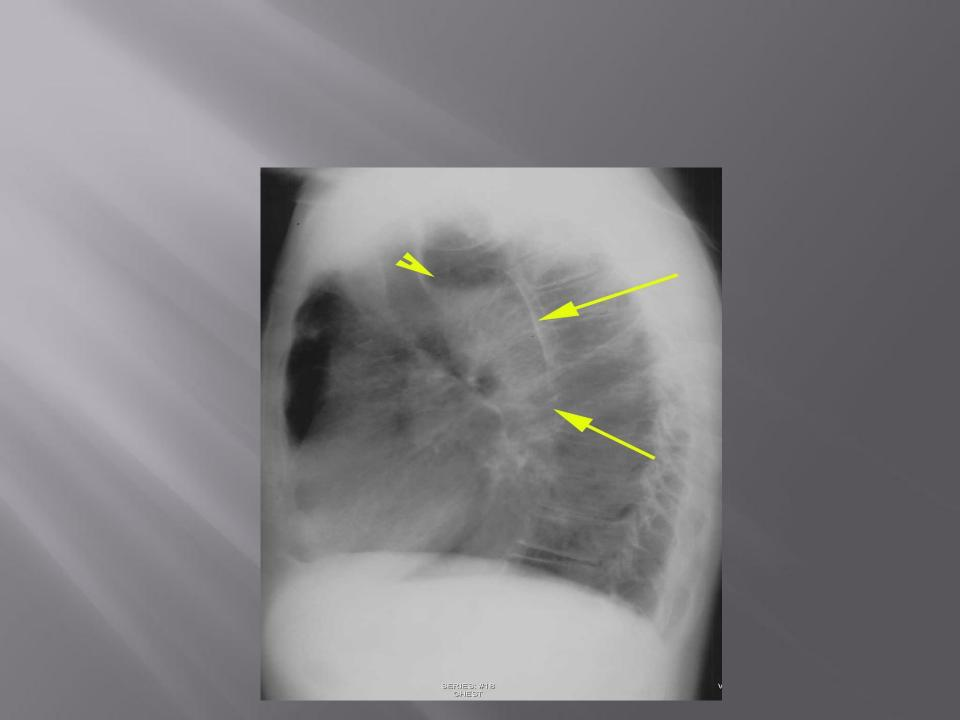


SO., 🗉

What about chest x ray???

What is DD??





Diagnosis is: 🗉

achalsia

Barium studies

What are barium X-rays?

A barium X-ray is a radiographic (X-ray) examination of the gastrointestinal (GI) tract. Barium X-rays (also called upper and lower GI series) are used to diagnose abnormalities of the GI tract, such as tumors, ulcers and other inflammatory conditions, polyps, hernias, and strictures. What are the findings could be detected by BARIUM study in such case???

1-achalasia

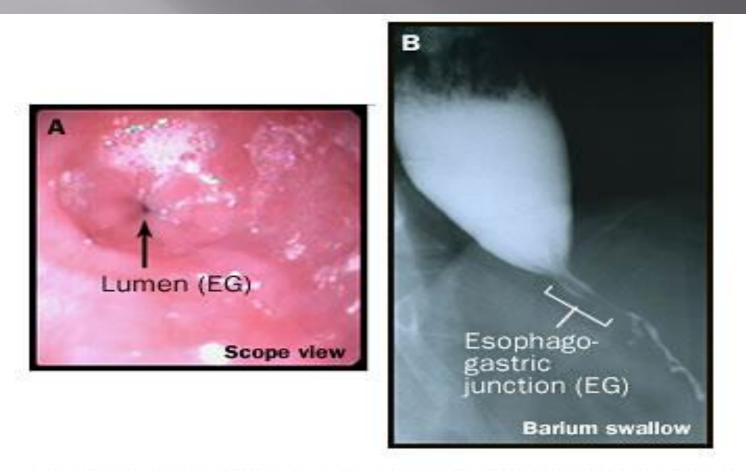
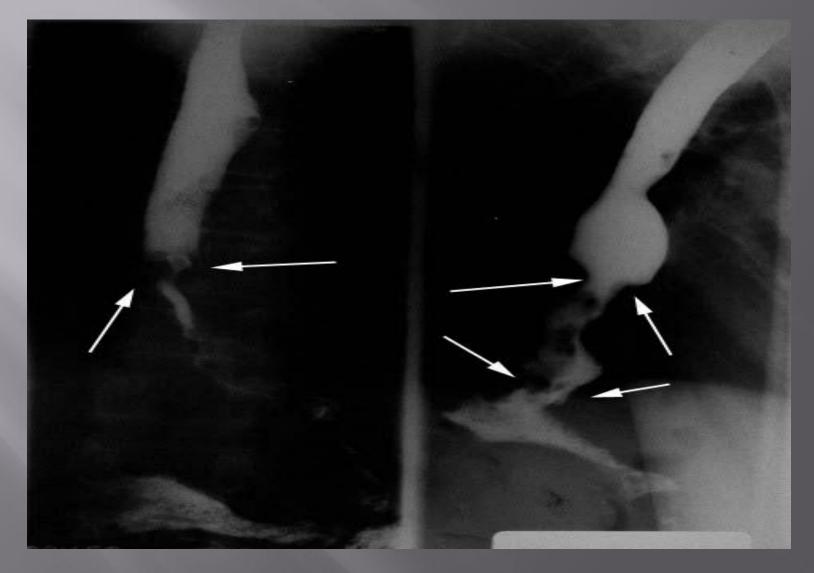
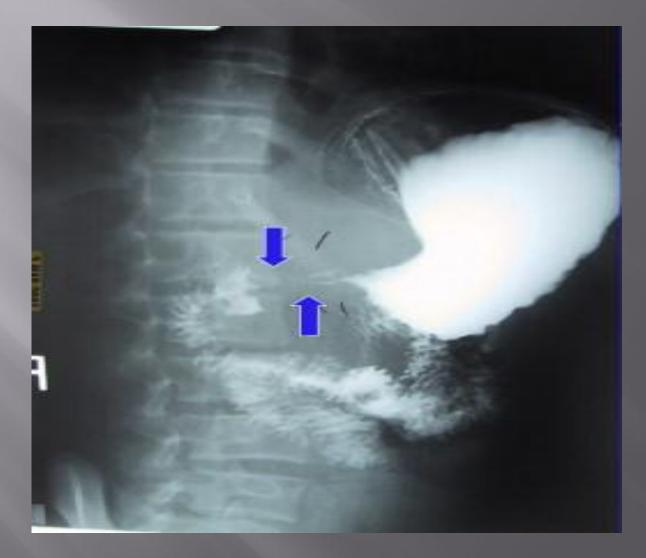


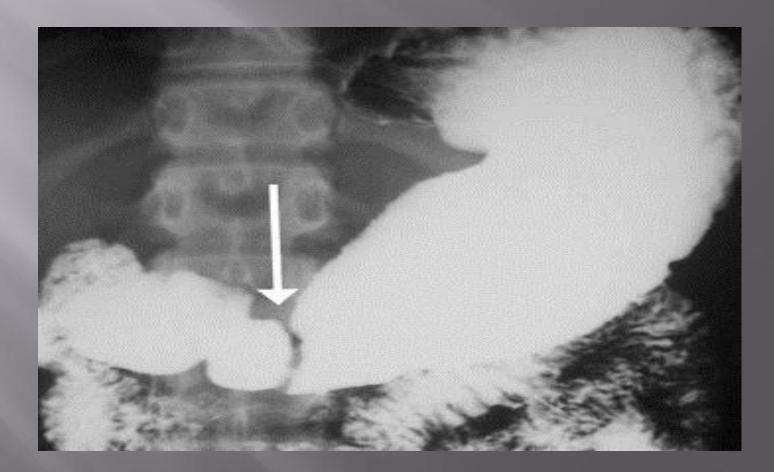
Figure 23. Endoscopic (A) and radiographic (B) findings in achalasia.





Gastric outlet obstruction





THANKS